



A2 Series Recessed

# Discover a brand new world of accent lighting possibilities.

Say hello to ALUZ – the preferred partner of lighting professionals. We manufacture architectural lighting solutions to your exact specifications.



**Architectural Lighting** 

Designers Guide to Recessed Lighting Solutions A2 Series


3 | **ALUZ A2 SERIES** 






# **ZELO**

Discover our LINE VOLTAGE, all-in-one recessed solutions for indirect lighting without exposed lens for reduced glare. ZELO is available with pre-fabricated corners and up to 2160 delivered lumens per foot. Driver on board allows for easy replaceability.



# **ZOHE**

If you are looking for LOW VOLTAGE, small profile recessed solutions, ZOHE is right for you with slim profile flanged linear system delivering up to up to 650 delivered lumens.



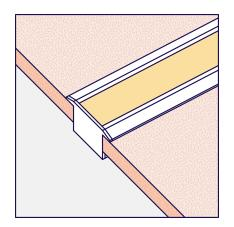
## **ZUVU**

ZUVU unlocks LOW VOLTAGE, small profile flush possibilities and can be manufactured to your exact specifications to deliver stunning lines of light up to 650 delivered lumens ideal for mud-in applications.



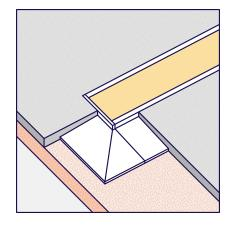
## **MOUNTING STYLES**

Mounting styles have been thoughtfully designed to overcome installation obstacles. Multiple design ideas can be achieved with these versatile solutions.



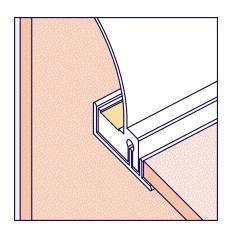
#### **Recessed Mounting**

The fixture is set inside the mounting surface, leaving only the lens and flange exposed.



#### Mud-In / Flush Mounting

The fixture is set inside the mounting surface and flanges covered with plaster, leaving only the lens exposed for a seamless, flush appearance.



#### All-in-one Mounting

Choose from various trim styles designed to integrate flawlessly with ceiling systems such as t-bar grids and dropped ceilings.



**Architectural Lighting**